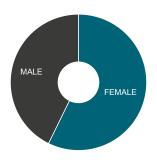
2018-19 DUAL ENROLLMENT

29,138
Students Enrolled in AZ Dual Enrollment



69,598
Total Enrollments for Dual Courses 2018-19

MOST ENROLLMENTS TOP 10 BY DISCIPLINE		
ENGLISH	17,827	
MATH	12,689	
SPANISH	5,591	
HISTORY	4,763	
CHEMISTRY	3,452	
BIOLOGY	3,264	
BUSINESS	2,538	
EARLY CHILDHOOD	2,159	
ALLIED HEALTH	2,046	
COMPUTER SCIENCE	1,456	

ARIZONA PUBLIC UNIVERSITIES ATTENDED BY AZ DUAL ENROLLMENT STUDENTS

ARIZONA STATE UNIVERSITY	5,166
NORTHERN ARIZONA UNIVERSITY	2,252
UNIVERSITY OF ARIZONA	2.438

Some students attended more than one university. Most recent data available is through Fall 2020.

-		
	STUDENT PARTICIPATION TOP 10 BY RURAL HIGH SCHOOL	
	FLAGSTAFF HIGH SCHOOL	436
	BLUE RIDGE HIGH SCHOOL	284
:	SHOW LOW HIGH SCHOOL	245
	COCONINO HIGH SCHOOL	212
	DOUGLAS HIGH SCHOOL	203
	PAYSON HIGH SCHOOL	169
	HOLBROOK HIGH SCHOOL	164
	TUBA CITY HIGH SCHOOL	146
:	SNOWFLAKE HIGH SCHOOL	145
	SUNNYSIDE HIGH SCHOOL	143

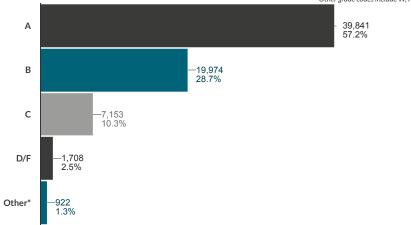
STUDENT PARTICIPATION TOP 10 BY URBAN HIGH SCHOOL	
DESERT VISTA HIGH SCHOOL	975
CORONA DEL SOL HIGH SCHOOL	686
LIBERTY HIGH SCHOOL (PEORIA)	675
SANDRA DAY O'CONNOR HIGH SCHOOL	595
PERRY HIGH SCHOOL	584
XAVIER COLLEGE PREPARATORY	563
CHAPARRAL HIGH SCHOOL	519
MOUNTAIN RIDGE HIGH SCHOOL	518
HIGHLAND HIGH SCHOOL	509
HORIZON HIGH SCHOOL	497

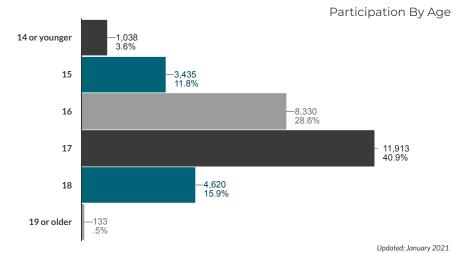
\$17,943,202

Value in tution based on the statewide average rate of \$85 per credit hour [211,096.5]. Includes courses passed with a grade of A, B or C only.

Grades for Dual Enrollment Courses 2018-19

*Other grade codes include W, I





azransfer ASSIST